# Economy

#### Unemployment rate was 15.6% in 3Q23

The unemployment rate reduced to 15.6% in 3Q23, down from 16.7% in previous quarter. This decline was attributed to solid economic activity, particularly increased involvement in the seasonal hospitality sector. During 3Q23, the number of hired employed individuals increased by 2.9% q/q (+3.2% y/y), accounting for 69.0% of total employment, while self-employed persons were up 3.1% q/q (-4.8% y/y) and accounted for 31.0% of total. Labor force participation rate stood at 53.6% in 3Q23, up from 53.2% in the previous quarter, surpassing pre-pandemic levels. We forecast unemployment rate at 16.6% for the full year 2023, down from 17.3% in 2022.

#### Producer price index declined by 0.8% y/y in Oct-23

Annual PPI for industrial goods declined by 0.8% in Oct-23, after falling by 3.3% in previous month, according to Geostat. Notably, on a monthly basis, there was a 1.8% increase in the PPI for Oct-23 (vs. +0.6% m/m in Sep-23). This monthly growth was primarily driven by a rise in prices in the manufacturing sector (+1.8% m/m), followed by electricity supply (+4.2% m/m). This trend will be likely reflected in CPI inflation in the coming months.

#### Goods exports growth accelerated in Oct-23

In Oct-23, goods exports growth accelerated, rising by 10.3% y/y to US\$ 494.9mn, after a 0.9% y/y growth in previous month. Meanwhile, Goods imports growth slowed to 3.3% y/y, reaching US\$ 1.2bn in October, after growing by 11.1% y/y in September. Consequently, the trade deficit declined by 0.9% y/y to US\$ 748.4mn, marking the first decrease since February 2021.

The top 5 exported commodities were cars (+176.8% y/y), wine (-13.6% y/y), spirits (+47.6% y/y), pharmaceuticals (+5.6% y/y) and nuts (-8.8% y/y), in Oct-23. A 9.5% of exports were directed to the EU (-55.2% y/y), 72.6% to the CIS (+57.2% y/y) and 17.9% to other countries (-23.3% y/y).

The top 5 imports were cars (-1.5% y/y), petroleum (-1.0% y/y), pharmaceuticals (+57.3% y/y), gases (+24.8% y/y) and phones (+0.2% y/y) in Oct-23. Notably, on aggregate level, capital goods imports has been growing since Mar-21, which is positive for sustainable economic growth. During January-October, 2023 capital goods imports increased by 21.8% y/y.

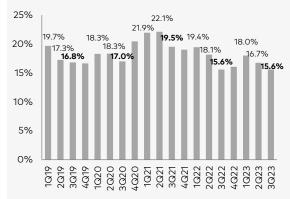
Overall, in 10M23, trade deficit increased by 21.7% y/y to US\$ 7.6bn, as exports increased by 12.5% y/y to US\$ 5.1bn, while imports were up by 17.8% y/y to US\$ 12.7bn.

#### Key macro indicators

	2022	2023F
Real GDP growth (% change)	10.4%	6.8%
GDP per capita (ppp)	20,260	22,043
GDP per capita (US\$)	6,676	8,050
Population (mn)	3.7	3.7
Inflation (eop)	9.8%	0.8%
Gross reserves (US\$ bn)	4.9	5.3
CAD (% of GDP)	4.5%	4.5%
Fiscal deficit (% of GDP)	3.0%	2.8%
Total public debt (% of GDP)	39.5%	38.4%
Fitch/S&P/Moody's*	BB/	BB/Ba2

Source: Official data, Rating agencies, Galt & Taggart

#### Unemployment rate in Georgia



Source: Geostat

#### Producer Price Index, % change y/y



Source: Geostat

<sup>\*</sup>Latest sovereign credit ratings



# Money market

### Ministry of Finance T-bills/T-notes:

10-year GEL 50.0mn (US\$ 18.5mn) Benchmark bonds were sold at the auction held at NBG on November 21, 2023. Total demand was 2.3x higher and the weighted average yield was fixed at 8.434%, down by 0.030ppts from previous auction held in Oct-23.

The nearest treasury security auction is scheduled for November 28, 2023, where GEL 60.0mn nominal value 5-year Benchmark Bonds will be sold.

#### T-bills / T-notes in 2023

Maturity	YTD placements, GEL mn	Remaining placements, GEL mn	Outstanding amount, GEL mn*
6-month	220	20	380
1-year	220	20	360
2-year	467	40	
5-year	938	120	7,456
10-year	755	70	
Total	2,600	270	7,836

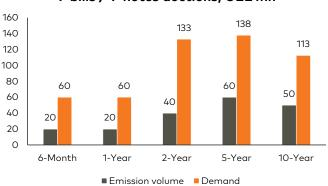
Source: MoF \*As of October 2023

### T-bills / T-notes, yield curve



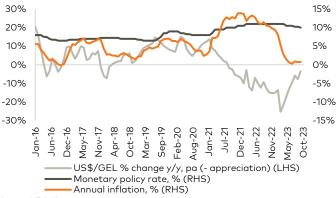
Source: NBG

## Emission volume vs. demand on latest T-bills / T-notes auctions, GEL mn



Source: NBG

#### Monetary policy rate, inflation and FX rate



Source: NBG, Geostat

#### Nominal and real effective exchange rates



Source: NBG

Note: Index growth/decline means appreciation/depreciation of exchange rate



# Global fixed income markets

Last week the 10-year US Treasury yield remained roughly unchanged at 4.47%, while the 10-year German Bund (a European benchmark) yield rose slightly to 2.65% from past week's 2.59%.

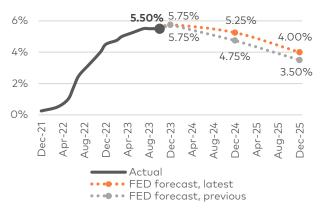
Sovereigns YTM, %	Last	4Q23F	1Q24F	2Q24F
US 2y Treasury	4.96	4.93	4.61	4.23
US 5y Treasury	4.50	4.52	4.29	4.03
US 10y Treasury	4.47	4.52	4.31	4.09
US 30y Treasury	4.61	4.71	4.54	4.33
German 2y Bund	3.07	3.00	2.95	2.79
German 10y Bund	2.65	2.64	2.56	2.51

Interest rates, %	Last	1 week ago	1 month ago	1-Jan 2023
SOFR	5.31	5.31	5.31	4.30
EURIBOR (3 months)	3.96	3.96	3.95	2.13
Corporates YTM, %	Last	1 week ago	1 month ago	1-Jan 2023
US Inv. Grade	5.81	5.82	6.22	5.31
Eurozone Inv. Grade	4.31	4.25	4.53	4.09
EM Inv. Grade	5.88	5.93	6.34	5.46
US High Yield	8.74	8.76	9.55	8.97
EM High Yield	11.07	11.23	11.89	11.09

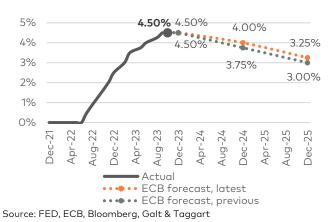
Source: Bloomberg

Note: For sovereign bond YTMs projections, we use median forecasts from top tier investment banks.

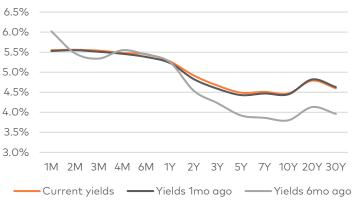
#### FED funds rate



#### ECB main rate



#### US treasuries yield curve



#### German bonds yield curve





# Fixed income

## Georgian Eurobonds performance

						Ratings			
Issuer	Currency	Amount, mn	Coupon	Issue date	Maturity date	(Fitch/S&P/Mood	Mid price	Mid yield, %	Z-spread, bps
						y/Scope)			
GEORG 04/26	USD	500	2.750%	Apr-21	Apr-26	BB/BB/Ba2	90.59	7.08	247.31
GRAIL 06/28	USD	500	4.000%	Apr-21	Jun-28	BB-/BB-/-	86.13	7.66	340.14
GEBGG 11 1/8 PERP	USD	100	11.125%	Mar-19	n/a	B-/-/-	99.88	12.82	585.04
SILKNET 01/27	USD	300	8.375%	Jan-22	Jan-27	BB-/-/B1	98.90	8.77	431.58
TBC 06/24	USD	300	5.750%	Jun-19	Jun-24	BB/-/Ba2	99.35	6.95	148.79
TBC PERP	USD	125	10.775%	Jul-19	n/a	B-/-/-	98.16	13.37	772.65

Galt & Taggart-led and/or co-managed deals Source: Bloomberg

Georgian local bonds performance

Issuer	Currency	Amount, Coupon y mn		Issue date	Maturity date	Ratings (Fitch/S&P/Moody/ Scope)	Mid price	Mid yield, %
			U	ISD				
Bakhvi Hydro Power	USD	1.2	9.40%	Nov-17	Nov-27	-/-/-	n/a	n/a
Lisi Lake Development	USD	12	6.50%	Dec-21	Dec-24	-/-/-/B+	99.73	6.75
IG Development	USD	15	6.75%	Jan-22	Jan-24	-/-/-	99.88	7.13
Geosteel	USD	15	9.00%	Apr-22	Apr-25	-/-/-	100.00	9.00
Energy Development Georgia	USD	10	8.50%	Jun-22	Jun-25	-/-/-	n/a	n/a
G Development	USD	15	8.50%	Jul-22	Jul-24	-/-/-	99.81	8.75
Georgia Real Estate	USD	35	8.50%	Oct-22	Oct-24	-/-/-	99.99	8.50
Geo. Renewable Power Oper.	USD	80	7.00%	Oct-22	Oct-27	-/-/-	100.00	7.00
_isi Lake Development	USD	10	8.50%	Dec-22	Dec-24	-/-/-/B+	100.00	8.50
Silk Real Estate	USD	20	9.00%	Apr-23	Apr-26	-/-/-	100.00	9.00
Tegeta Motors	USD	20	8.50%	Apr-23	Apr-25	-/-/-/BB-	100.00	8.50
Georgia Capital	USD	150	8.50%	Aug-23	Aug-28	-/BB-/-/-	101.20	8.19
Silk Real Estate	USD	20	9.25%	Sep-23	Sep-26	-/-/-	101.21	8.63
Prime Concrete	USD	7.5	10.50%	Sep-23	Sep-27	-/-/-	n/a	n/a
Austrian-Georgian	USD	15	9.00%	Oct-23	Oct-25	-/-/-	n/a	- /
Development	USD	15	9.00%	Oct-23	Oct-25	-/-/-	n/a	n/a
			E	UR				
Tegeta Motors	EUR	5	7.00%	Apr-23	25-Apr	-/-/-/BB-	100	7
			G	EL				
Geo. Beer Company	GEL	25	Ref rate + 4.00%	Dec-18	Dec-23	-/-/-/BB-	n/a	n/a
/ian (Evex)	GEL	50	Ref rate + 3.10%	Nov-19	Nov-24	-/-/-/BB	n/a	n/a
Nikora Trade	GEL	35	TIBR3M + 3.50%	Nov-21	Nov-24	-/-/-/BB-	n/a	n/a
Nikora	GEL	35	TIBR3M + 3.50%	Nov-22	Nov-25	-/-/-/BB-	n/a	n/a
MFO MBC	GEL	15	TIBR3M + 4.50%	Dec-22	Dec-24	-/-/-/B	n/a	n/a
egeta Motors	GEL	150	TIBR3M + 3.50%	Dec-22	Dec-25	-/-/-/BB-	n/a	n/a
MFO Crystal	GEL	25	TIBR6M + 4.75%	Dec-22	Feb-25	B-/-/-	n/a	n/a
MFO Rico Express	GEL	130	TIBR1D + 2.00%	Mar-23	Mar-26	-/-/-/B+	n/a	n/a
ΓBC Leasing	GEL	100	TIBR3M + 3.00%	Mar-23	Mar-26	BB/-/-/-	n/a	n/a
TBC Leasing	GEL	15	TIBR3M + 2.75%	Jun-23	Jun-26	BB/-/-/-	n/a	n/a

TIBR6M + 3.50% Jun-23 Dec-25

-/-/-/BB-

Tegeta Motors Galt & Taggart-led and/or co-managed deals Source: Bloomberg, Galt & Taggart

GEL

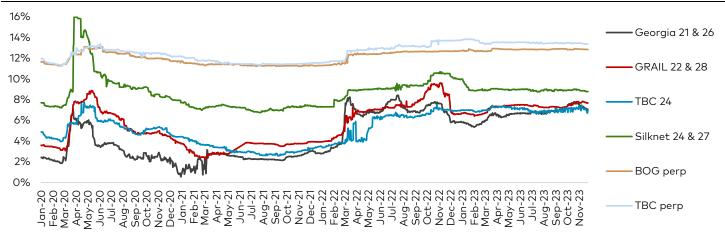
20

n/a



# Fixed income

### Georgian Eurobonds, YTM



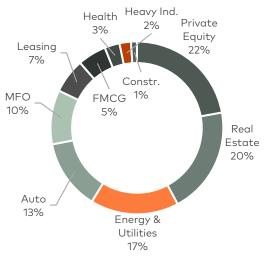
Source: Bloomberg

#### Georgian corporate public bonds outstanding, GEL mn



Source: Galt & Taggart Note: Latest 2023

# Georgian corporate public bonds outstanding by sector



Source: Galt & Taggart



# Equities

### Bank of Georgia Group (BGEO LN)



Bank of Georgia Group (BGEO LN) shares closed at GBP 34.85/share (+1.75% w/w and +7.23% m/m). More than 166k shares traded in the range of GBP 33.95 - 35.40/share. Average daily traded volume was 51k in the last 4 weeks. The volume of BGEO shares traded was at 0.36% of its capitalization.

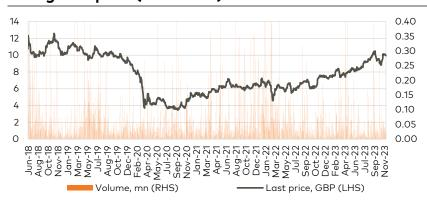
Source: Bloomberg

## TBC Bank Group (TBCG LN)



TBC Bank Group (TBCG LN) closed the week at GBP 27.55/share (+2.61% w/w and +3.96% m/m). More than 169k shares changed hands in the range of GBP 26.75 - 28.15/share. Average daily traded volume was 43k in the last 4 weeks. The volume of TBCG shares traded was at 0.31% of its capitalization.

### Georgia Capital (CGEO LN)



Source: Bloomberg

**Georgia Capital** (CGEO LN) shares closed at GBP 9.96/share (-1.58% w/w and +9.69% m/m). More than 179k shares traded in the range of GBP 9.96 - 10.18/share. Average daily traded volume was 42k in the last 4 weeks. The volume of CGEO shares traded was at 0.41% of its capitalization.



# Equities, continued

## Eastern European banks

									P/E			P/B	
	Ticker	Currency	Share price	Mcap, mn	6M chg	y/y chg	YTD chg	2022	2023F	2024F	2022	2023F	2024F
Bank of Georgia	BGEO	GBP	34.85	1,599	8.4%	35.6%	33.8%	2.74x	4.13x	4.14x	0.90x	1.05x	0.86x
TBC	TBC	GBP	27.55	1,526	10.9%	28.7%	21.4%	4.10x	4.67x	4.16x	1.04x	1.13x	0.96x
Halyk Bank	HSBK	USD	14.68	4,003	4.1%	39.3%	32.3%	2.69x	2.68x	2.63x	0.78x	0.83x	0.70x
Akbank	AKBNK	TRY	31.86	165,672	128.4%	85.2%	63.0%	1.40x	2.76x	2.57x	0.55x	0.84x	0.69x
Garanti	GARAN	TRY	51.65	216,930	118.9%	90.6%	71.9%	1.91x	3.01x	2.75x	0.73x	1.16x	0.95x
Isbank	ISCTR	TRY	21.26	212,599	108.2%	101.5%	66.5%	0.84x	2.92x	3.00x	0.60x	0.87x	0.73x
PKO	PKO	PLN	46.52	58,150	42.6%	61.1%	53.6%	10.98x	9.43x	8.40x	1.03x	1.25x	1.20x
PEKAO	PEO	PLN	137.70	36,142	37.9%	60.6%	59.2%	na	6.03x	7.43x	na	1.22x	1.17x
Millennium	MIL	PLN	7.65	9,280	63.5%	62.8%	67.0%	na	3.16x	4.07x	1.04x	1.40x	1.24x
Mbank	MBK	PLN	555.20	23,577	54.2%	73.4%	87.6%	na	na	8.10x	1.10x	1.72x	1.37x
BRD	BRD	RON	16.70	11,638	37.3%	25.9%	28.5%	6.81x	7.86x	9.10x	1.31x	1.52x	1.50x
Banca Transilvania	TLV	RON	22.96	18,337	32.9%	32.2%	30.1%	na	7.04x	7.23x	1.60x	1.48x	1.37x
Komercni	KOMB	CZK	685.00	130,184	3.9%	-6.2%	4.6%	8.36x	8.24x	8.86x	1.21x	1.04x	1.00x
Mean								4.42x	5.16x	5.57x	0.99x	1.19x	1.06x
Median								2.74x	4.40x	4.16x	1.04x	1.16x	1.00x

Source: Bloomberg, S&P Capital IQ



# Disclaimer

This document is the property of and has been prepared by JSC Galt & Taggart ("Galt & Taggart"), a member of Bank of Georgia group PLC ('Group") solely for informational purposes and independently of the respective companies mentioned herein. This document does not constitute or form part of, and should not be construed as, an offer or solicitation or invitation of an offer to buy, sell or subscribe for any securities or assets and nothing contained herein shall form the basis of any contract or commitment whatsoever or shall be considered as a recommendation to take any such actions.

Galt & Taggart is authorized to perform professional activities on the Georgian market. The distribution of this document in certain jurisdictions may be restricted by law. Persons into whose possession this document comes are required by Galt & Taggart to inform themselves about and to observe any and all restrictions applicable to them. This document is not directed to, or intended for distribution, directly or indirectly, to, or use by, any person or entity that is a citizen or resident located in any locality, state, country or other jurisdiction where such distribution, publication, availability or use would be contrary to law or regulation or which would require any registration or licensing within such jurisdiction.

Investments (or any short-term transactions) in emerging markets involve significant risk and volatility and may not be suitable for everyone. The recipients of this document must make their own investment decisions as they believe appropriate based on their specific objectives and financial situation. When doing so, such recipients should be sure to make their own assessment of the risks inherent in emerging market investments, including potential political and economic instability, other political risks including without limitation changes to laws and tariffs, and nationalization of assets, and currency exchange risk.

No representation, warranty or undertaking, express or implied, is or will be made by Galt & Taggart or any other member of the Group or their respective directors, employees, affiliates, advisers or agents or any other person as to, and no reliance should be placed on, the fairness, accuracy, completeness or correctness of this document and the information contained herein (and whether any information has been omitted from this document) and no reliance should be placed on it. This document should not be considered as a complete description of the markets, industries and/or companies referred to herein. Nothing contained in this document is, is to be construed as, or shall be relied on as legal, investment, business or tax advice, whether relating to the past or the future, by Galt & Taggart any other member of the Group or any of their respective directors, employees, affiliates, advisers or agents in any respect. Recipients are required to make their own independent investigation and appraisal of the matters discussed herein. Any investment decision should be made at the investor's sole discretion. To the extent permitted by law, Galt & Taggart, any other member of the Group and their respective directors, employees, affiliates, advisers and agents disclaim all liability whatsoever (in negligence or otherwise) for any loss or damages however arising, directly or indirectly, from any use of this document or its contents or otherwise arising in connection with this document, or for any act, or failure to act, by any party, on the basis of this document.

The information in this document is subject to verification, completion and change without notice and Galt & Taggart is not under any obligation to update or keep current the information contained herein. The delivery of this document shall not, under any circumstances, create any implication that there has been no change in the information since the date hereof or the date upon which this document has been most recently updated, or that the information contained in this document is correct as at any time subsequent to the date on which it is supplied or, if different, the date indicated in the document containing the same. No representation or warranty, expressed or implied, is made by Galt & Taggart or any other member of the Group, or any of their respective directors, employees, affiliates, advisers or agents with respect to the accuracy or completeness of such information.

The information provided and opinions expressed in this document are based on the information available as of the issue date and are solely those of Galt & Taggart as part of its internal research coverage. Opinions, forecasts and estimates contained herein are based on information obtained from third party sources believed to be reliable and in good faith, and may change without notice. Third party publications, studies and surveys generally state that the data contained therein have been obtained from sources believed to be reliable, but that there is no guarantee of the accuracy or completeness of such data. Accordingly, undue reliance should not be placed on any such data contained in this document. Neither Galt & Taggart, any other member of the Group, nor their respective directors, employees, affiliates, advisors or agents make any representation or warranty, express or implied, of this document's usefulness in predicting the future performance, or in estimating the current or future value, of any security or asset.

Galt & Taggart does, and seeks to do, and any other member of the Group may or seek to do business with companies covered in its research. As a result, investors should be aware of a potential conflict of interest that may affect the objectivity of the information contained in this document.

Unauthorized copying, distribution, publication or retransmission of all or any part of this document by any medium or in any form for any purpose is strictly prohibited.

The recipients of this document are responsible for protecting against viruses and other destructive items. Receipt of the electronic transmission is at risk of the recipient and it is his/her responsibility to take precautions to ensure that it is free from viruses and other items of a destructive nature.

#### Galt & Taggart

Address: 3 A. Pushkin Street, Tbilisi 0105, Georgia Tel: +995 32 2401 111

**Research:** research@gt.ge Tel: +995 32 2401 111 (4298)

**Brokerage:** sales@gt.ge Tel: +995 32 2401 111 (4132)

**Investment Banking:** ib@gt.ge Tel: +995 32 2401 111 (7457)