

GLOBAL ROBOTICS & AI INDUSTRY

JUNE 2023

Eva Bochorishvili – Head of Research evabochorishvili@gt.ge | +995 32 2401 111 ext. 8036

Giorgi Tskitishvili – Equity Markets Analyst g.tskitishvili@gt.ge | +995 32 2401 111 ext. 8967

Giga Nozadze – Analyst gnozadze@gt.ge | +995 32 2401 111 ext. 2536



Global Robotics & Al Industry

Industry ETF

ARKQ	Autonomous Technolog & Robotics ETF by ARK Invest			
\$53.0	\$59.9	13.1%		
Price as of	1Y Price	Implied 1Y		
08.06.23	target	upside		
30.8%	1.4	28.7		
YTD return	Market beta	LTM P/E		

Industry revenue and profit

\$849bn Revenue 2022	\$1,156bn Forecast 2025	+36.2% Implied 3Y % growth
\$119bn	\$187bn	+57.5%
Net Income	Forecast	Implied 3Y
2022	2025	% growth
-0.1%	13.6%	+13.7 pp
Weighted avg.	Forecast	Implied 3Y
net margin 2022	2025	% point growth

*weighted average figures use ETF weights; revenue and net income are given in total of all ETF companies

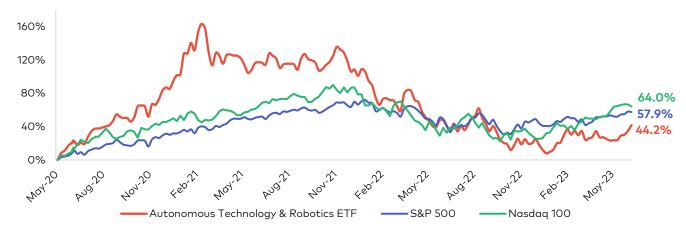
Industry overview

2023 has been a remarkable year for artificial intelligence (AI). After years of intense R&D, multiple tech giants launched AI-based products that have added billions to their market capitalizations. Some of the most prominent examples include ChatGPT from OpenAI, Google Bard chatbot from Alphabet, Azure bot from Microsoft, and DGX GH200 supercomputer from NVIDIA. AI technologies are not limited to any one sector, but rather serve as an engine for innovation for a wide range of fields, including medicine, agriculture, consumer electronics, aerospace & defense, and others.

Numerous fundamental improvements have been made in Al over the last two years. Firstly, advanced language models have created generative Al tools that produce complex textual, visual, and audio content. Secondly, Al has expanded to science and education, with the new Al models now aiding hydrogen fusion, improving efficiency of matrix manipulation, and generating new antibodies. Lastly, Al has become self-improving, with NVDIA, Google, and others using their Al models to improve their own Al-based products.

Al revolution has tremendous implication for investors. Companies that embrace Al will create superior new products and processes, which in turn will boost their profitability. Naturally, this will be reflected in the company stock prices as well. Given the scale and effectiveness of Al technologies, the upside potential for relevant equities in medium to long-term is huge. This report aims to present the relevant industry ETF (ARKQ), as well as selected ETF companies that are expected to benefit significantly from further Al innovation.

ETF return vs benchmarks indexes





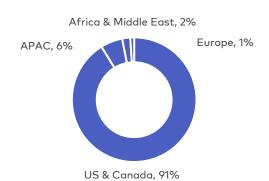
ETF Information

Top 10 holdings

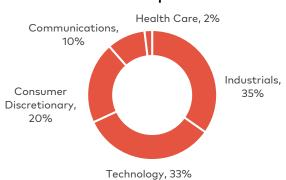
Ticker	Company	Price, \$	3Y return
NVDA	NVIDIA Corporation	374.8	430.1%
TSLA	Tesla	224.6	380.4%
IRDM	Iridium Communications	64.1	190.1%
DE	Deere & Company	381.8	176.3%
GOOG	Alphabet	122.9	86.2%
TER	Teradyne	104.2	80.2%
AVAV	AeroVironment	98.2	65.8%
TRMB	Trimble	51.2	55.7%
KTOS	Kratos Defense & Security Solutions	14.4	-2.2%
PATH	UiPath	17.9	-76.1%

Sorted by 3Y returns

Geographic exposure



Sector exposure



Financial performance of ETF holding companies





ETF single stocks

NIV (DA	Nvidia		Overview	Performance	Valuation	Financials
NVDA	Semicono manufact		USA Country	161.8% YTD return	36.0 Fwd. P/E	0.04% Dividend yield
\$374.8 Current price	\$456.2 1Y Price target	21.7% Implied 1Y upside	\$984bn Market cap	\$112-\$401 52-week range	9.2 PEG	1.92 TTM EPS
3		e 2023. All forecasts the third parties.	26,196 Nmb. of employees	471.5% 5Y return	36.2 P/S	20.9% ROE
osed in this re	port belong to	the third parties.	1993 Year founded	1.75 Beta	37.7 _{P/B}	0.45 _{D/E}

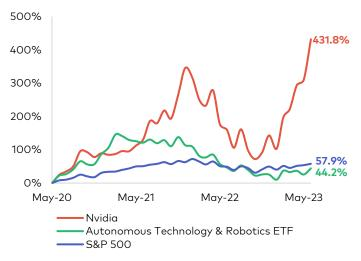
Company description

NVIDIA is the leading chipmaker company based in the US, specialized in design and manufacturing of graphics processing units (GPUs), central processing units (CPUs), and system-on-a-chip technologies. Company's products target numerous industries, including automotive, consumer electronics, gaming, and datacenters. Major geographic markets for NVIDIA are the US, China, and Taiwan. Over the past five years, company revenue has grown by CAGR of 22% and is expected to grow by CAGR of 24% in the next three years. Net income margin, although roughly unchanged since 2018, are expected to increase from 36% in 2022 to 48% in 2025. On a general note, NVIDIA has shown significant success in its traditional segments (i.e. non-AI) as well. The company beat both top and bottom line expectations in 1Q23, delivering the quarterly EPS of \$1.1 vs \$0.9 forecast.

Company involvement in Al

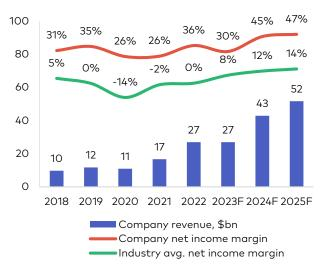
The latest quarterly results from NVIDIA demonstrate company's positioning as a leading chip supplier for AI systems. For instance, the AI highlight of 2023 - ChatGPT - was trained on NVIDIA GPUs. In addition to chip manufacturing, NVIDIA has also introduced a new supercomputer platform, DGX GH200, which aims to build generative AI models (generative AI is a technology that produces visual, textual, or audio content). DGX is effectively a programming tool that enables programmers to communicate with computers in plain English. As the company CEO noted, the sophisticated language model used in DGX will allow 'everyone' to program apps or other digital products.

Stock 3-year performance



Source: Bloomberg, S&P Capital IQ

Company revenue and profit margin



9 June 2023



ETF single stocks

		Company	Overview	Performance	Valuation	Financials
DE Farm & Heavy Machinery		USA Country	-10.0% YTD	11.8 Fwd. P/E	1.3% Dividend yield	
\$381.8 Current	\$441.8 1Y Price	15.7% Implied 1Y	\$111bn Market cap	\$287-\$443 52-week range	O.9 PEG	\$29.8 TTM EPS
price	Target	upside	82,200 Nmb. of employees	143.0% 5Y return	1.8 P/S	43.1% ROE
•		e 2023. All forecasts the third parties.	1837	1.03	5.0 P/B	2.6

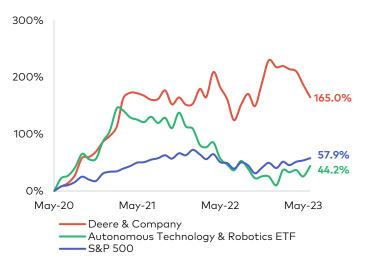
Company description

Deere & Company is a leading manufacturer and distributor of heavy machinery and general equipment for agriculture, construction, and forestry industries. Some of the company's most notable products include tractors, combines, seeding and harvesting technologies, and sports turf care equipment. The company also has financial services segment, which sells and leases products to customers, while also providing wholesale financing solutions to dealers. Company revenue has grown by CAGR of 7.5% from 2018 to 2022 and is expected to grow by CAGR of 1.9% in next three years. Outlook for company's net income margin is also positive, with expected 2.9 percentage point increase to 16.5% by 2025.

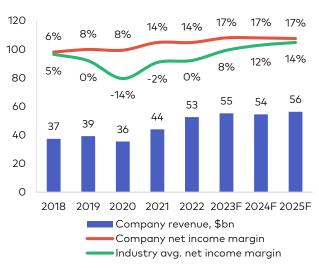
Company involvement in Al

Deere & Company has successfully integrated AI systems in farming machinery and farming management applications. The high precision AI-based equipment can autonomously complete core farming operations, such as seeding, harvesting, irrigation, etc. These technologies can detect and analyze different grain types, as well as external conditions, such as wind speed and direction and slope of the harvested ground. Sales of such equipment have been catalyzed by the rising prices of corn, wheat and other soft commodities, which boosted profits for farmers and allowed them to replace the old equipment with the new ones.

Stock 3-year performance



Company revenue and profit margin





ETF single stocks

A\/A\/	AeroViro	onment	Overview	Performance	Valuation	Financials
AVAV	Aerospad	ce & Defense	USA Country	17.1% YTD	47.6 Fwd. P/E	0.0% Dividend yield
\$98.2 Current price	\$113.3 12M Price Target	15.4% Implied 1Y Upside	\$2.5bn Market cap	\$76-\$109 52-week range	N/A PEG	-\$0.3 TTM EPS
price	rangee	Opside	1,219	60.9%	5.0	-1.4%
•		ne 2023. All forecasts	Nmb. of employees	5Y return	P/S	ROE
used in this r	eport belong to	the third parties.	1971	0.6	4.0	0.3
			Year founded	Beta	P/B	D/E

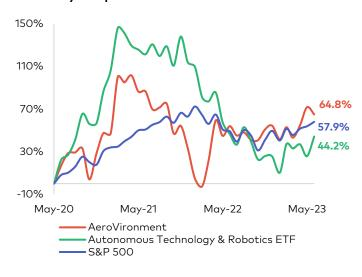
Company description

AeroVironment designs and manufactures a wide range of military robotic systems for government agencies and businesses (primarily for the US Department of Defense and to the international allied governments). The company has four segments, including Unmanned Aircraft Systems (UAS), Tactical Missile Systems (TMS), Medium Unmanned Aircraft Systems (MUAS), and High Attitude Pseudo-Satellite Systems (HAPS). AeroVironment also provides support and maintenance services for customers. Company revenue has grown by CAGR of 11% from 2018 to 2022. Expected CAGR for the next three years is 16%. Net income margin, although negative in 2022, is expected to reach 10% in 2025.

Company involvement in Al

Aerospace and defense stocks have rallied in past two years in the face of Russia-Ukraine war. Heightened geopolitical tensions imply greater potential demand for modern war technologies, suppliers of which are very few and enjoy strong competitive advantages. Similarly to Lockheed Martin (LMT) and Textron (TXT), AeroVironment produces such military technologies. Moreover, the company specializes in manufacturing of Al-based drones and general unmanned equipment, which have become one of the most highly used pieces of technology in modern day combat.

Stock 3-year performance



Company revenue and profit margin



9 June 2023



ETF single stocks

IDDIA	Iridium Communications Telecom Services		Overview	Performance	Valuation	Financials
IRDM			USA Country	21.4% YTD	157.5 Fwd. P/E	0.8% Dividend yield
			Coontry	110	1 WG.17 L	Dividend yield
\$64.1	\$73.5	14.7%	\$8.0bn	\$35-\$67	53.0	\$0.12
Φ04.1 Current	12M Price	Implied 12M	Market cap	52-week range	PEG	TTM EPS
price	Target	Upside	1,219	304.5%	10.4	1.4%
			Nmb. of employees	5Y return	P/S	ROE
*All data is giv	en as of 8 Jur	ne 2023. All forecasts				
used in this report belong to the third parties.		1971	1.08	7.5	1.4	
		Year founded	Beta	P/B	D/E	

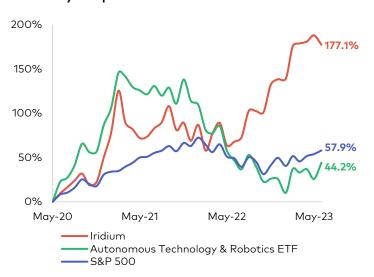
Company description

Iridium Communications is a global provider of mobile voice and data communication services and products. Its clientele includes businesses, governments (both in the US and internationally), non-governmental organizations, and consumers. The company offers various services, including postpaid and prepaid mobile voice and data satellite communications, push-to-talk, broadband data, and Internet of Things (IoT) services. Additionally, Iridium Communications provides hosted payload and data services, such as satellite time and location services, connections to the public switched telephone network, short messaging services, and subscriber identity module services.

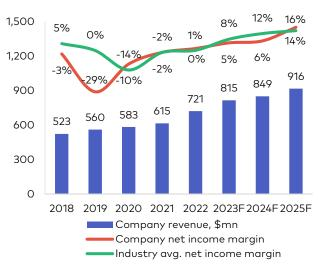
Company involvement in Al

In December 2022, company announced the launch of Iridium Messaging TransportSM, which is an Al-based, cloud-native networked data service aimed at simplifying the incorporation of satellite connections into new or existing Internet of Things solutions. IMT offers a specialized IP data transport service tailored to the unique capabilities of the Iridium network, specifically catering to small and medium-sized messages necessary for satellite-based IoT applications. By leveraging integration with Iridium CloudConnect and Amazon Web Services, this innovative service enables cost reduction and faster time-to-market for new IoT devices that are part of the Iridium Connected ecosystem.

Stock 3-year performance



Company revenue and profit margin





ETF single stocks

	Trimble		Overview	Performance	Valuation	Financials
TRMB	Scientific Instrume	: & Technical nts	USA Country	1.1% YTD	17.5 Fwd. P/E	0.0% Dividend yield
\$51.2 Current	•	8.3% Implied 12M	\$12.3bn Market cap	\$46-\$72 52-week range	2.7 PEG	\$1.9 TTM EPS
price	Target	Upside	11,825	48.2%	3.4	11.7%
*All data is giv	ven as of 8 Jur	ne 2023. All forecasts	Nmb. of employees	5Y return	P/S	ROE
used in this report belong to the third parties.		1978	1.20	3.0	0.5	
		Year founded	Beta	P/B	D/E	

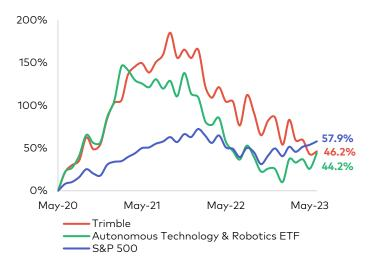
Company description

Trimble delivers technology solutions on a global scale, empowering professionals and mobile workers in various industries to enhance and revolutionize their work processes. Trimble's Geospatial segment specializes in surveying and geospatial products, as well as geographic information systems, catering to diverse needs in these domains. Meanwhile, the Resources and Utilities segment focuses on precision agriculture products and services. In Transportation segment, Trimble provides a comprehensive suite of solutions for the long haul trucking and freight shipper markets. This includes mobility solutions encompassing route management, safety and compliance, end-to-end vehicle management, video intelligence, and supply chain communications.

Company involvement in Al

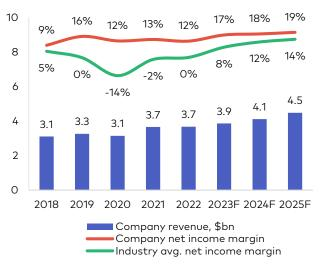
Trimble's recent involvement in AI field features Dispatch Advisor, which aims to facilitate the decision-making process in asset allocation. By examining a vast quantity of loads and equipment, this tool evaluates all potential matches and provides the optimal ones based on various data points such as location, time windows, driver Hours of Service (HOS), and more, along with the rationale behind the recommendation. In addition to streamlining the process of assigning matches based on readily available information and intuition, these algorithms enhance load planning accuracy compared to manual methods. Consequently, dispatchers and load planners can save time while making more precise decisions.

Stock 3-year performance



Source: Bloomberg, S&P Capital IQ

Company revenue and profit margin







Robotics & Al Industry 9 June 2023

Disclaimer

This document is the property of and has been prepared by JSC Galt & Taggart ("Galt & Taggart"), a member of Bank of Georgia group PLC ('Group") solely for informational purposes and independently of the respective companies mentioned herein. This document does not constitute or form part of, and should not be construed as, an offer or solicitation or invitation of an offer to buy, sell or subscribe for any securities or assets and nothing contained herein shall form the basis of any contract or commitment whatsoever or shall be considered as a recommendation to take any such actions.

Galt & Taggart is authorized to perform professional activities on the Georgian market. The distribution of this document in certain jurisdictions may be restricted by law. Persons into whose possession this document comes are required by Galt & Taggart to inform themselves about and to observe any and all restrictions applicable to them. This document is not directed to, or intended for distribution, directly or indirectly, to, or use by, any person or entity that is a citizen or resident located in any locality, state, country or other jurisdiction where such distribution, publication, availability or use would be contrary to law or regulation or which would require any registration or licensing within such iurisdiction.

Investments (or any short-term transactions) in emerging markets involve significant risk and volatility and may not be suitable for everyone. The recipients of this document must make their own investment decisions as they believe appropriate based on their specific objectives and financial situation. When doing so, such recipients should be sure to make their own assessment of the risks inherent in emerging market investments, including potential political and economic instability, other political risks including without limitation changes to laws and tariffs, and nationalization of assets, and currency exchange risk.

No representation, warranty or undertaking, express or implied, is or will be made by Galt & Taggart or any other member of the Group or their respective directors, employees, affiliates, advisers or agents or any other person as to, and no reliance should be placed on, the fairness, accuracy, completeness or correctness of this document and the information contained herein (and whether any information has been omitted from this document) and no reliance should be placed on it. This document should not be considered as a complete description of the markets, industries and/or companies referred to herein. Nothing contained in this document is, is to be construed as, or shall be relied on as legal, investment, business or tax advice, whether relating to the past or the future, by Galt & Taggart any other member of the Group or any of their respective directors, employees, affiliates, advisers or agents in any respect. Recipients are required to make their own independent investigation and appraisal of the matters discussed herein. Any investment decision should be made at the investor's sole discretion. To the extent permitted by law, Galt & Taggart, any other member of the Group and their respective directors, employees, affiliates, advisers and agents disclaim all liability whatsoever (in negligence or otherwise) for any loss or damages however arising, directly or indirectly, from any use of this document or its contents or otherwise arising in connection with this document, or for any act, or failure to act, by any party, on the basis of this document.

The information in this document is subject to verification, completion and change without notice and Galt & Taggart is not under any obligation to update or keep current the information contained herein. The delivery of this document shall not, under any circumstances, create any implication that there has been no change in the information since the date hereof or the date upon which this document has been most recently updated, or that the information contained in this document is correct as at any time subsequent to the date on which it is supplied or, if different, the date indicated in the document containing the same. No representation or warranty, expressed or implied, is made by Galt & Taggart or any other member of the Group, or any of their respective directors, employees, affiliates, advisers or agents with respect to the accuracy or completeness of such information.

The information provided and opinions expressed in this document are based on the information available as of the issue date and are solely those of Galt & Taggart as part of its internal research coverage. Opinions, forecasts and estimates contained herein are based on information obtained from third party sources believed to be reliable and in good faith, and may change without notice. Third party publications, studies and surveys generally state that the data contained therein have been obtained from sources believed to be reliable, but that there is no guarantee of the accuracy or completeness of such data. Accordingly, undue reliance should not be placed on any such data contained in this document. Neither Galt & Taggart, any other member of the Group, nor their respective directors, employees, affiliates, advisors or agents make any representation or warranty, express or implied, of this document's usefulness in predicting the future performance, or in estimating the current or future value, of any security or asset.

Galt & Taggart does, and seeks to do, and any other member of the Group may or seek to do business with companies covered in its research. As a result, investors should be aware of a potential conflict of interest that may affect the objectivity of the information contained in this document.

Unauthorized copying, distribution, publication or retransmission of all or any part of this document by any medium or in any form for any purpose is strictly prohibited.

The recipients of this document are responsible for protecting against viruses and other destructive items. Receipt of the electronic transmission is at risk of the recipient and it is his/her responsibility to take precautions to ensure that it is free from viruses and other items of a destructive nature.

Galt & Taggart

Address: 3 A. Pushkin Street, Tbilisi 0105, Georgia

Tel: + (995) 32 2401 111 **Email:** research@gt.ge